

INVESTOR UPDATE SEPTEMBER 2023

FORWARD LOOKING AND CAUTIONARY STATEMENTS

This presentation contains certain statements that are, or may be considered to be, "forward-looking statements" for the purpose of federal securities laws, including, but not limited to, statements that reflect our current views with respect to future events and financial performance. We generally identify these statements by words or phrases such as "may," "might," "should," "expect," "plan," "anticipate," "believe," "estimate," "intend," "predict," "future," "potential" or "continue," the negative or any derivative of these terms and other comparable terminology. Forward-looking statements are based on current expectation and assumptions that are subject to risks and uncertainties which may cause results to differ materially from the forward-looking statements. We undertake no obligation to update or revise publicly any forward-looking statements, whether because of new information, future events or otherwise. Risks and uncertainties to which our forward-looking statements are subject include: (1) macroeconomic and industry risks such as (a) the COVID-19 pandemic has had and is expected to continue to have an adverse effect on our business and results of operations; (b) continued or further declines in retail consumer traffic could adversely affect our financial performance and profitability; (c) declines in general global economic conditions could lead to disproportionately reduced discretionary consumer spending and demand for our products; (d) consumer interests change rapidly and our success depends on the ongoing effectiveness of our marketing and online initiatives to build consumer affinity for our brand and drive consumer demand for our products and services; (e) our profitability could be adversely impacted by fluctuations in petroleum products prices; and (f) our business may be adversely impacted by a variety of significant competitive threats; (2) operational risks such as: (a) we may be unable to generate demand for our interactive retail experience and products, including timely responses to consumer preferences; (b) failure to execute our omnichannel strategy and the costs of investments in e-commerce and digital technology could adversely affect our profitability; (c) we are subject to risks associated with technology and digital operations; (d) we may be unable to renew, renegotiate our store leases or enter into new store leases on favorable terms; (e) our company-owned distribution center and our third-party distribution center providers may experience disruptions or operate inefficiently; and (f) we may not be able to evolve our store locations to align with market trends, successfully diversify our store models and formats, or otherwise effectively manage our overall portfolio of stores; (3) international risks such as: (a) we may not be able to operate our international corporately-managed locations profitably; (b) we rely on a few global supply chain vendors to supply substantially all of our merchandise, and significant price increases or disruption in their ability to deliver merchandise could harm our ability to source products and supply inventory to our stores; (c) our merchandise is manufactured by foreign manufacturers and the availability and costs of our products, as well as our product pricing, may be negatively affected by risks associated with international manufacturing and trade and foreign currency fluctuations; and (d) we may be unable to effectively manage our international franchises, attract new franchisees or the laws relating to our international franchises change; (4) Legal, technology and intellectual property risks such as: (a) we are subject to a number of risks related to disruptions, failures or security breaches of our information technology infrastructure; (b) we may fail to renew, register or otherwise protect our trademarks or other intellectual property and may be sued by third parties for infringement or misappropriation of their proprietary rights; (c) we may suffer negative publicity or be sued if the manufacturers of our merchandise or Build-A-Bear branded merchandise sold by our licensees ship products that do not meet current safety standards or production requirements or if such products are recalled or cause injuries; (d) we may suffer negative publicity or be sued if the manufacturers of our merchandise violate labor laws or engage in practices that consumers believe are unethical; and (e) we may suffer negative publicity or a decrease in sales or profitability if the products from other companies that we sell in our stores do not meet our quality standards or fail to achieve our sales expectations; (5) Risks related to owning our common stock such as: (a) fluctuations in our operating results could reduce cash flow or result in restrictions under our credit agreement and we may be unable to repurchase shares; (b) fluctuations in our quarterly results of operations could cause the price of our common stock to substantially decline; (c) the market price of our common stock is subject to volatility, which could in turn attract the interest of activist shareholders; and (d) provisions of our corporate governing documents and Delaware law may prevent or frustrate attempts to replace or remove our management by our stockholders, even if such replacement or removal may be in our stockholders' best interests; and (6) general risks such as: (a) we may not be able to operate successfully if we lose key personnel; and (b) we may be unsuccessful in acquiring businesses or engaging in other strategic transactions, which may negatively affect our financial condition and profitability. For additional information concerning factors that could cause actual results to materially differ from those projected herein, please refer to our most recent reports on Form 10-K, Form 10-Q and Form 8-K.







EXECUTIVE SUMMARY

BUILD-A-BEAR WORKSHOP, INC. (NYSE: BBW)

Started as a mall-based vertical kid's retailer...Pivoted to become a brand that monetizes equity via multiple channels, categories, consumers and content



In 1997, we pioneered experiential retail for kids

Today, we are a MULTI-CHANNEL, SITE-BASED EXPERIENCE and ENTERTAINMENT COMPANY with DIVERSIFIED CATEGORIES and CONSUMER SEGMENTS



BBW RECENT RESULTS

1H 23 delivered record-breaking performance... On top of record-breaking performance in FY2022 and FY2021



FY2022 MOST PROFITABLE YEAR in COMPANY HISTORY

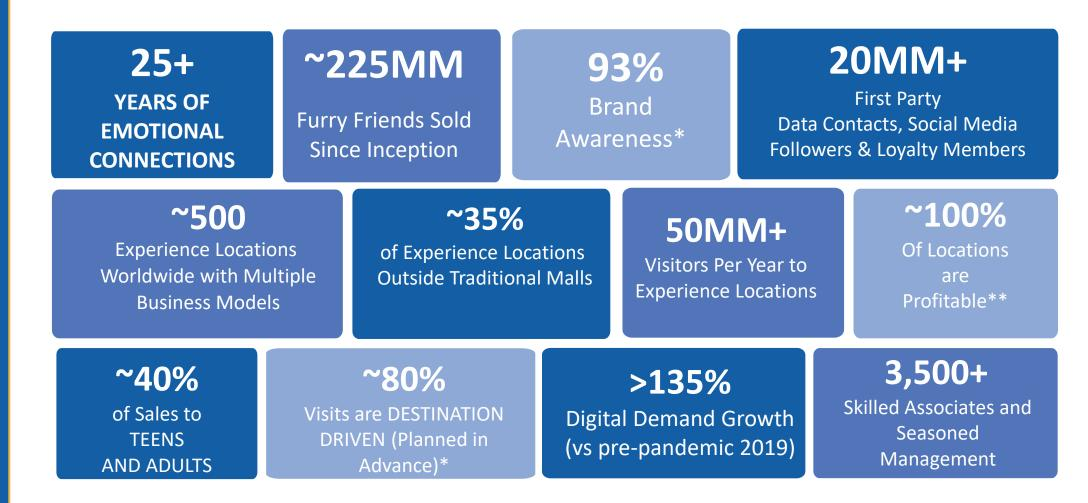
2ND CONSECUTIVE YEAR of RECORD-BREAKING PROFITABILITY

WITH 2Q23, 10 CONSECUTIVE QUARTERS of YEAR-OVER-YEAR REVENUE GROWTH

FY2023 GUIDANCE FOR CONTINUED GROWTH



BBW SNAPSHOT: BY THE NUMBERS



© 2023 Build-A-Bear Workshop, Inc. * Source: Proprietary research, LEK Consulting, 2022 survey with consumers ** North America and European corporately-operated experience location portfolio

BBW KEY INVESTOR CONSIDERATIONS



BRAND POWER PRESENTS MONETIZABLE OPPORTUNITIES:

Trusted and iconic brand appeals to today's desire for personalized, shared & *share-able* experiences, unique gifting, enthusiast/collectibles & nostalgia fueled by 25-years of one:one experiences with multi-generational demographics spanning ages, genders and socio-economic strata, who desire loyal brand relationships providing relevant engagements that can drive lifetime value



PROVEN STRATEGY AND DYNAMIC BUSINESS MODEL DIVERSIFIES REVENUE:

Multi-channel, vertical "experience locations" in a variety of viable formats, settings and geographies combined with integrated robust e-commerce business and extensive digital capabilities as well as content and key category expansions



BUSINESS STRENGTH AND MOMENTUM SUPPORTS PROVEN STRATEGIC INITIATIVES: Strong financial results with profitable, growing revenue, high margins, good free cash flow, clean debt-free balance sheet and seasoned executive team



© 2023 Build-A-Bear Workshop, Inc.



BBW'S UNIQUE COMPETITIVE POSITION, GROWTH OPPORTUNITIES AND SIGNIFICANT CONTROL OVER ITS FUTURE HAS BEEN COMPARATIVELY UNRECOGNIZED BY THE MARKET







BBW IS BELOVED

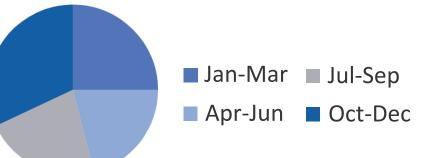
Well	l-Known	Multi-Generational	Emotional	Trusted	Extendable
	93%	Aided Brand Awareness*	76%	Purchase of those av	consideration* ware

DESTINATION-DRIVEN



of visits to experience **80%** locations are Planned* and the top occasion is a birthday







© 2023 Build-A-Bear Workshop, Inc.

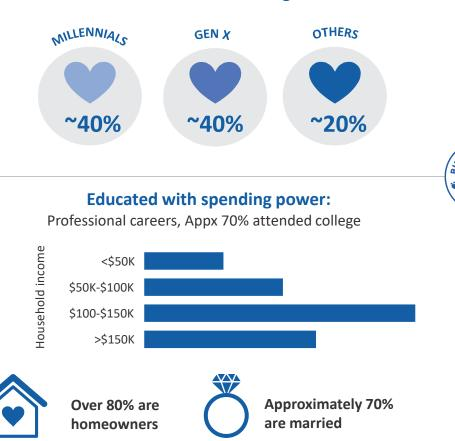
2000 First party data email contacts, social followers and loyalty members

* Source: Proprietary research, LEK Consulting, 2022 survey with consumers ** Reflects average results of multiple years

BBW HAS DIVERSE AND HIGHLY COVETED CONSUMERS

Build-A-Bear appeals to a broad demographic market with strong purchasing power and brand loyalty

Over 50MM annual visitors to experience locations each year. BBW guest profile:



Wide interest across ages



© 2023 Build-A-Bear Workshop, Inc.

Source: BBW proprietary loyalty program database



Household Profile

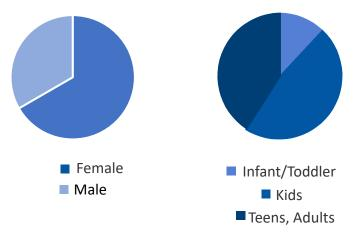
~70% have children giving us reach within households to approximately 20 million people

Interests include:

Eating out, books/reading, visiting amusement parks

Diverse Demographics

Over 40% of furry friends are for teens and adults



10

13 BILLION ANNUAL MEDIA AND PR IMPRESSIONS

Build-A-Bear IS pop culture; iconic status drives media exposure. Our brand is regularly mentioned on popular TV shows, movies and in celebrity news



Annual media and PR impressions exceeded 10B in 2020 and 2021. Increased to 13B in 2022

© 2023 Build-A-Bear

Workshop, Inc.

BBW CO-BRANDS WITH LEADING LICENSES

License relationships with over 75 world-class collaborators from film, TV, art, games, sports and more support enthusiast, collectible, affinity and gifting businesses with appeal to expanded consumer demographics...yet BBW is a brand unto itself providing balanced sales



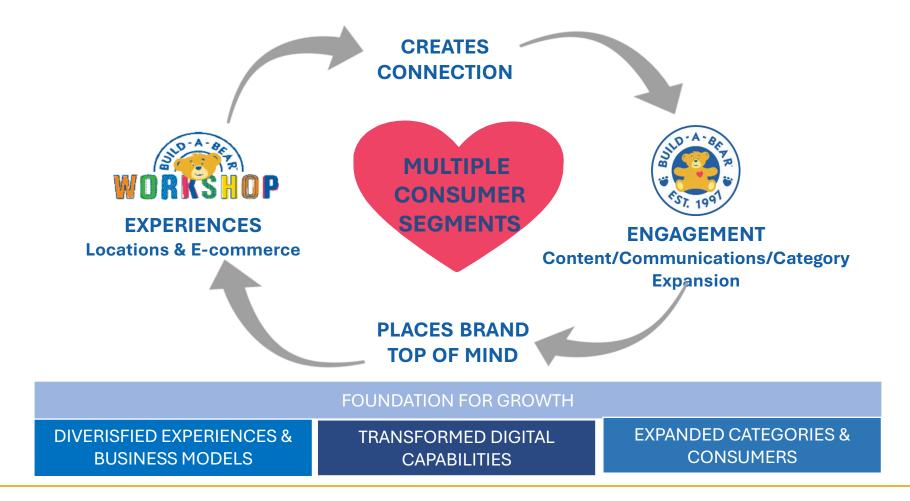




PROVEN STRATEGY & DYNAMIC MULTI-CHANNEL BUSINESS MODEL

BBW HARNESSES BRAND EQUITY and TECHNOLOGY TO DRIVE GROWTH

BBW operates a dynamic "circle of engagement" model designed to efficiently create multiple consumer touchpoints using our one-to-one experience locations, data capture and advanced digital analytics & communications capabilities to increase lifetime value across a variety of brand interfaces





BBW HAS COMPETITIVE DYNAMIC BUSINESS MODEL

Vertical experience locations give direct consumer access and more business control

CONSUMER ACCESS: BBW is known for its one:one personalized experiences. BBW locations have ~80% first-party data/loyalty program capture rate providing tremendous access to reengage directly with guests



MORE BUSINESS CONTROL:

BBW uses proprietary data to design/develop concepts that are directly sourced, distributed, marketed, priced, and sold providing business flexibility. Stores also serve as efficient fulfillment for buildabear.com



EXECUTION OF 2022 STRATEGY DELIVERING ANOTHER RECORD YEAR

Disciplined and agile execution of strategic pillars which provide a foundation, delivering record-setting results in FY2022 and a platform to leverage for further growth



DIVERSIFIED EXPERIENCE & BUSINESS MODELS



TRANSFORMED DIGITAL CAPABILITIES



EXPANDED CATEGORIES & CONSUMERS



EXPERIENCE LOCATIONS BUILD BRAND and SUPPORT E-COMMERCE



Award winning concept enjoys >25% average contribution margin and ~100% of our "experience locations" were EBIT positive and generate meaningful cash flow for the company



Over 50 million guests enter an experience location per year. The iconic hands-on experience builds emotional connections and captures significant consumer data and loyalty club sign-up



A broad range of formats, sizes, designs and business models allows experience locations to operate with less total square footage and higher productivity per square foot than in the past



© 2023 Build-A-Bear


Workshop, Inc.

Build-A-Bear locations act as efficient "mini distribution centers" for increased digital demand fulfillment leveraging fixed costs like labor and overhead, while reducing last mile time and expense





EXPERIENCE LOCATIONS HAVE DIVERSE FORMATS AND MODELS



GREENFIELD OPPORTUNITY FOR ADDITIONAL LOCATIONS

- Opened over 20 new locations in 2022 including sites such as Six Flags Magic Mountain and the Pro Football Hall of Fame; expect to add 20-30 locations through combination of corporately-operated and third-party partner-operated models in 2023
- Recently added format called Build-A-Bear Adventure, which includes arcade and party rooms
- Can operate for days (events such as the NFL Experience) and weeks (Gaylord seasonal shops) to months and years

Most common business model options:

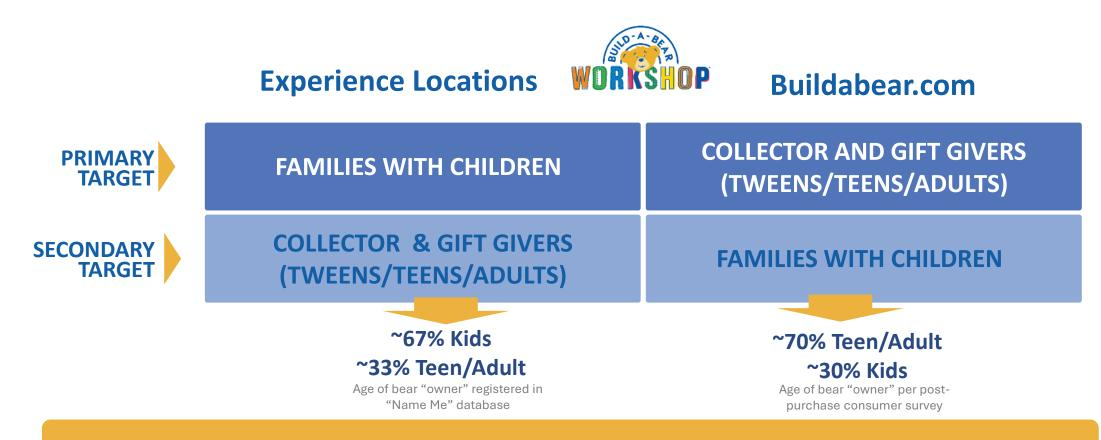
18





E-COMMERCE GROWTH INCLUDES EXPANSION OF CONSUMER BASE

Rather than "digitizing" the BBW "physical" experience, BBW extended the reach and size of our market with diverse consumer segments including teens, adults, gift-givers, brand enthusiasts and collectors with new licensed relationships, experiences, and advanced digital marketing activities






© 2023 Build-A-Bear Workshop, Inc. In late 2022, a new mobile first e-commerce site was launched featuring multiple "shop-in-shop" landing pages to appeal to specific consumer segments and purchase occasions

DIVERSE DIGITAL EXPERIENCES APPEAL TO VARIETY OF GUESTS

Buildabear.com offers various online shopping experiences and product options to meet the preferences of diverse consumer segments for multiple occasions and products



20

BBW BUSINESS IS ENHANCED BY PROFITABLE E-COMMERCE PLATFORM

Over 135% growth in digital demand in FY 2022 vs. pre-pandemic FY2019

- E-commerce strong in both US and UK
- Salesforce technology expanding loyalty and digital capabilities and efficiencies in marketing and analytics across platform
- Comprehensive e-commerce site update including expanded mobile-first capabilities launched in Q3 2022













BUSINESS STRENGTH AND MOMENTUM

2022 FINANCIAL SNAPSHOT

THE MOST PROFITABLE YEAR IN BBW HISTORY

total revenues \$467.9MM

+13.7% OVER 2021 +83.3% OVER 2020

PRE-TAX INCOME \$61.9MM HIGHEST IN COMPANY'S HISTORY +\$11.2MM OVER 2021

+\$82.1MM OVER 2020

GROSS PROFIT MARGIN

52.5% VS 53.0% IN 2021 VS 38.2% IN 2020 YEAR-END CASH AND EQUIVALENTS \$42.2MM

VS \$32.8MM 2021 VS \$34.8MM 2020





CONTINUED MOMENTUM IN FISCAL 2023

1H 2023 DELIVERED RECORD-SETTING RESULTS

\$229.3MM

Highest 1H in company history VS \$218.3MM IN 1H 2022

PRE-TAX INCOME

Highest 1H in company history VS \$25.8MM IN 1H 2022

EBITDA \$35.9MM

Highest 1H in company history VS \$32.1MM IN 2022



TOTAL REVENUES +5%-7%* VS 2022 With growth in all 3 operating segments PRE-TAX INCOME +10%-15% VS 2022 VS 2022 VS 2022 +20-30 EXPERIENCE LOCATIONS +10%-15% VS 2022 VS 2022 VS 2022



10 - A - 84 10 - A - 84 78 60 657, 1991

© 2023 Build-A-Bear Workshop, Inc. *Fiscal 2023 is a 53-week year compared to a 52-week year in fiscal 2022; growth is expected in total revenues and pre-tax income versus the prior year exclusive of the projected benefit of the 53rd week. For reference, the additional week in fiscal 2023, which will be reflected in the fourth quarter, is estimated to be \$7 million in total revenues with approximately 35% flow-through to EBITDA

24

CURRENT MANAGEMENT LED SUCCESSFUL BUSINESS TURNAROUND



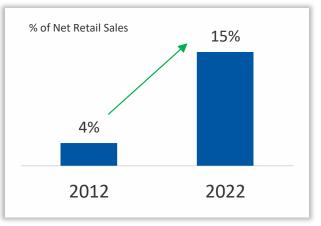
PROFITABLE STORES In North America



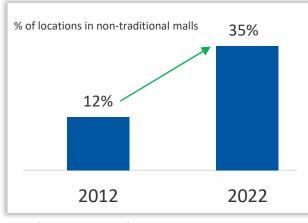


DIGITAL DEMAND

Digital revenue has grown to \$65MM



LOCATION DIVERSIFICATION **AVERAGE DOLLARS PER TRANSACTION** More than doubled non-traditional locations



EOY fiscal 2022 vs EOY fiscal 2012

Over 40% appreciation in Avg DPT



EXPERIENCED MANAGEMENT DRIVES RESULTS WITH FOCUS ON FUTURE

- Proven, resilient and results-driven team successfully led company through a financial turnaround and economic uncertainties including COVID with decades of brand, marketing, toy, sourcing and retail experience
- Over eight years as a team at BBW; CEO, CFO, CDMO previously worked together



Sharon Price John President and Chief Executive Officer

Former President of Stride Rite Children's Group LLC, a division of Wolverine World Wide, Inc. Also: Hasbro, Inc., VTech Industries, Inc. and Mattel, Inc.



Jennifer Kretchmar

Chief Digital & Merchandising Officer

Former Senior Vice President of Product and Brand Management of Stride Rite Children's Group LLC, a division of Wolverine World Wide, Inc. Also: The Timberland Company, Goldbug, and the United States Department of Agriculture Foreign Service



Voin Todorovic Chief Financial Officer

Former Head of Finance and Operations Lifestyle Group Wolverine World Wide, Inc.; Vice President - Finance and Administration of the Stride Rite Children's Group. Also: Collective Brands, Inc. and Payless ShoeSource



J. Christopher Hurt Chief Operations Officer

Former Senior Vice President, North America and Vice President/ General Manager - Factory, Canada, Mexico Retail American Eagle Outfitters, Inc.; Also: Polo Ralph Lauren and The Procter & Gamble Company



© 2023 Build-A-Bear Workshop, Inc.

Eric Fencl

Chief Administrative Officer, General Counsel and Secretary

Former Executive Vice President, General Counsel and Secretary: Outsourcing Solutions Inc.; Legal positions at Monsanto Company, McDonnell Douglas Corporation and Bryan Cave LLP. Also: Arthur Young & Company

CONTINUED FOCUS ON SHAREHOLDER RETURN

- Second special dividend declared on 3/8/2023 by Board of Directors reflecting ongoing commitment to continue to return value to shareholders in the form of stock repurchases and dividends, which have totaled over \$80 million during the past seven quarters
- As of July 29, 2023, the Company had \$35.3 million available under the current \$50.0 million stock repurchase program adopted 8/31/2022*



© 2023 Build-A-Bear Workshop, Inc. * Share repurchase program in effect through August 31, 2025

BBW IN REVIEW



BRAND POWER PRESENTS MONETIZABLE OPPORTUNITIES



PROVEN STRATEGY AND DYNAMIC BUSINESS MODEL DIVERSIFIES REVENUE



BUSINESS STRENGTH AND MOMENTUM SUPPORTS PROVEN STRATEGIC INITIATIVES



© 2023 Build-A-Bear Workshop, Inc. BBW'S UNIQUE COMPETITIVE POSITION, GROWTH OPPORTUNITIES AND SIGNIFICANT CONTROL OVER ITS FUTURE HAS BEEN COMPARATIVELY UNRECOGNIZED BY THE MARKET

